
Unleash Your Penmanship Potential: A Comprehensive Guide to Improving Handwriting

Handwriting, an art that combines form, function, and expression, has the power to communicate thoughts, ideas, and stories in a unique and personal way. Yet, many individuals struggle to master the craft, plagued by illegible scrawls or uneven letters that diminish the impact of their written words.



Achieve Your Dream Handwriting: Understand The Easy Tips For Improving Handwriting

★★★★★ 5 out of 5

Language : English

File size : 1262 KB

Text-to-Speech : Enabled

Screen Reader : Supported

Enhanced typesetting : Enabled

Print length : 112 pages

Lending : Enabled



If you aspire to improve your handwriting, you are not alone. With the right guidance and dedication, anyone can elevate their penmanship from ordinary to extraordinary. This comprehensive guide will equip you with a wealth of practical techniques, exercises, and tips to transform your writing into a legible, elegant, and expressive form of communication.

Step 1: Establish a Solid Foundation

- Choose the right tools: A comfortable pen or pencil that flows smoothly is essential. Experiment with different types and brands to find the one that suits your grip and writing style.
- 2. **Practice posture and grip:** Sit up straight with your feet flat on the floor. Hold the pen or pencil lightly between your thumb and second finger, with your index finger resting gently above it.
- 3. **Set up your workspace:** Ensure your table or desk is at a comfortable height and provides ample space to write without feeling cramped.

Step 2: Master the Basics

- Learn letter formation: Practice writing each letter of the alphabet individually, paying attention to the proper strokes, curves, and angles. Use a handwriting workbook or online resources to guide your practice.
- 2. **Develop line control:** Draw straight lines, circles, and curves to improve your coordination and muscle memory. This will enhance the consistency and flow of your handwriting.
- 3. **Control pen pressure:** Apply the appropriate amount of pressure to create lines that are dark enough to be legible but not so heavy as to tear the paper.

Step 3: Build Speed and Fluency

1. **Practice connecting letters:** Once you have mastered individual letter formation, start connecting letters into words. Focus on maintaining a consistent flow and spacing between letters.

- 2. **Write words frequently:** Practice writing common words repeatedly to develop muscle memory and improve your speed.
- 3. **Use tracing paper:** Overlaying tracing paper allows you to see the proper shape and flow of letters and words, helping you develop a consistent writing style.

Step 4: Personalize and Embellish

- Develop your own handwriting style: Experiment with different letter shapes, slants, and embellishments to create a unique and expressive writing style.
- 2. **Learn calligraphy:** Calligraphy techniques can enhance the beauty and elegance of your handwriting, adding a touch of sophistication.
- 3. **Use color and embellishments:** Incorporate color, shading, and other embellishments to add a personal touch and make your handwriting more visually appealing.

Step 5: Practice Makes Perfect

- 1. **Write regularly:** Consistent practice is key to improving handwriting. Write in a journal, take notes, or simply practice writing samples.
- 2. **Get feedback:** Seek feedback from a teacher, friend, or family member to identify areas for improvement.
- 3. **Stay motivated:** Remember why you want to improve your handwriting, whether it's for personal satisfaction, academic success, or professional advancement.

Improving handwriting is a rewarding journey that requires dedication, patience, and a willingness to practice. By following the steps outlined in

this guide, you will lay the foundation for beautiful, legible, and expressive handwriting that will serve you well in all aspects of your life.

Remember, handwriting is not merely a mechanical skill but an art form that reflects your personality and style. Embrace the process of improvement and take pride in transforming your handwriting into a true representation of yourself.




Achieve Your Dream Handwriting: Understand The Easy Tips For Improving Handwriting




Language : English : 1262 KB File size Text-to-Speech : Enabled Screen Reader : Supported Enhanced typesetting: Enabled Print length : 112 pages : Enabled Lendina





Communicate with Confidence: The Ultimate **Guide to Exceptional Nursing Communication**

Communication is the cornerstone of nursing practice. It's what allows us to connect with our patients, understand their...



Unleash Your Creativity: Build Interlocking 3D Animal and Geometric Models

Discover the Art of Paper Engineering with Our Step-by-Step Guide Embark on an extraordinary journey into the realm of paper engineering with our...